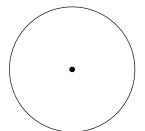
SLO: I can solve problems involving inscribed angles and intercepted arcs.. Problems worthy of attack prove their worth by fighting back. —Piet Hein THE ROAD TO WISDOM? Well, it's plain and simple to express. Err and err and err again, but less and less and less. — Piet Hein.

VOCABULARY (have your vocabulary sheet out EVERY day)

- (1) TO READ AND DO: Use the website link for Task 2 #1 or your textbook to investigate the relationship between intercepted arc, central angle, and inscribed angle measures. Complete a sketch for each example. Be sure to label the arc measure, the central angle measure, and the inscribed angle measure.
 - a) An intercepted arc measures

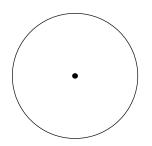
50°. Therefore, the central angle measures _____ and the

inscribed angle measures _____



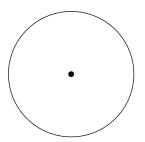
b) A central angle measures 88°.

Therefore, the intercepted arc measures _____ and the inscribed angle measures

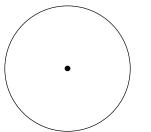


c) An inscribed angle measures

88°. Therefore, the intercepted arc measures _____ and the central angle measures



Write a sentence that summarizes the relationship between the measure of an **inscribed angle** a **central angle** and the **arc** that both angles intercept. Include a labeled diagram and an equation showing the relationship.

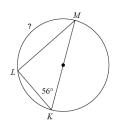


Equation:

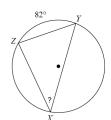
Find the degree measure of the arc or angle indicated. problems required, even problems are good practice.

*** Highlighting arcs and angles can be helpful. Odd $\widehat{Find\ mEDC}$

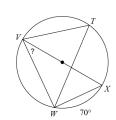
2)



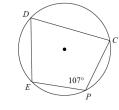
3)



4)

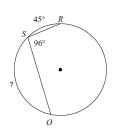


5)

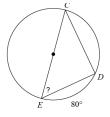


SLO: I can solve problems involving inscribed angles, and intercepted arcs. Problems worthy of attack prove their worth by fighting back. —Piet Hein THE ROAD TO WISDOM? Well, it's plain and simple to express. Err and err again, but less and less. — Piet Hein.

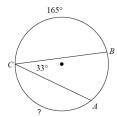
6)



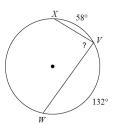
7)



8)

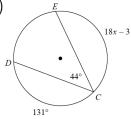


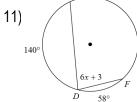
9)



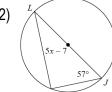
Solve for x.

10)

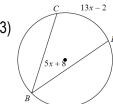




12)

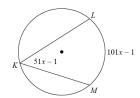


13)



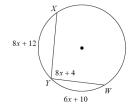
Find the measure of the arc or angle indicated.

14) Find $m \angle LKM$

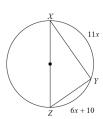


15)

Find \widehat{mYW}



16)



Find $m\widehat{YZ}$

17) Find $m \angle CED$

